



IP-over-ATM: Migrations, Adaptation Problems and Solutions

MARCOM'97,

Dipl.-Ing. Kai-Oliver Detken, BIBA

Bremen, Germany, October the 16th, 1997

Content

- F Introduction of the European ACTS project EIES (European Information Exchange Service)
- F IP-over-ATM difficulty
- F IP-over-ATM possibilities: Classical IP, LAN Emulation (LANE), and MPOA
- F IP effectiveness: protocol overhead, TCP throughput obstacles, sender and receiver buffers, RTT and MTU deadlocks, UDP and Client performance
- F Performance Improvements and further developments



The ACTS project EIES

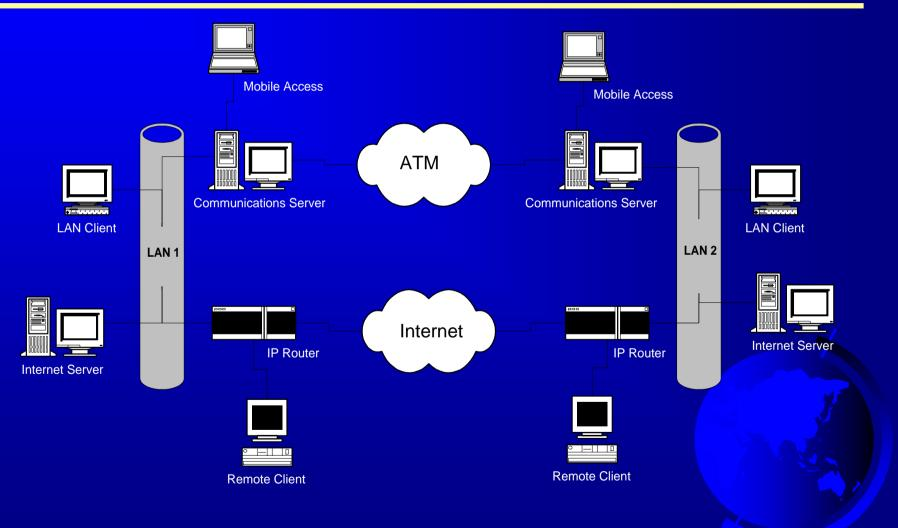
- F Definition, implementation, and experimentation of advanced telecommunication services
- F Support routine and non-routine communication between different maritime players
- F Define and transpose the user requirements for the service development of EIES
- F Build-up a pre-commercial global EIES service
- F Establish an ATM link between the different harbour sites (Bordeaux, Bremen, Brest, Santander) to use the prototypes in real life

EIES services

- F Computer Supported Cooperative Work (CSCW)
- F Distribution of multimedia information about different databases (BluePages and Port Entry Guide)
- F Integration of Electronic Data Interchange (EDI) and Electronic Mail (Email)
- F Mobile communication (DSRR, DECT, and Inmarsat) for the mobile access to the services.
- F Fixed networks: ATM, ISDN, and Internet (IP)



EIES platform



IP features

- F Internet Protocol works connectionless (hop-by-hop-transmission)
- F No acknowledgements, error- and duplicate detection with IP
- F Data packets are variable: 20 byte 65 kbyte; destination address identified the other client
- F Lost data packets have to repeat requested by higher layer protocols (TCP)
- F Multicast/broadcast functions
- F Best-Effort: Type-of-Service (TOS)

ATM features

- F Connection-oriented technologie: virtual connections will establish for the cell transport (PVC/SVC)
- F ATM has its own address structur, signaling, and routing funktions
- F 53 byte cells with fixed size contain payload and control data
- F Point-to-point connections
- F Quality-of-Service (QoS)



IP-over-ATM Adaptations

F Classical-IP

- IETF: RFC-1577
- ATM clients use IP
- F LAN-Emulation (LANE)
 - ATM-Forum
 - Legacy networks use ATM
- F Multiprotocol over ATM (MPOA)
 - ATM-Forum and IETF protocols
 - Routing mechanisms will be implemented





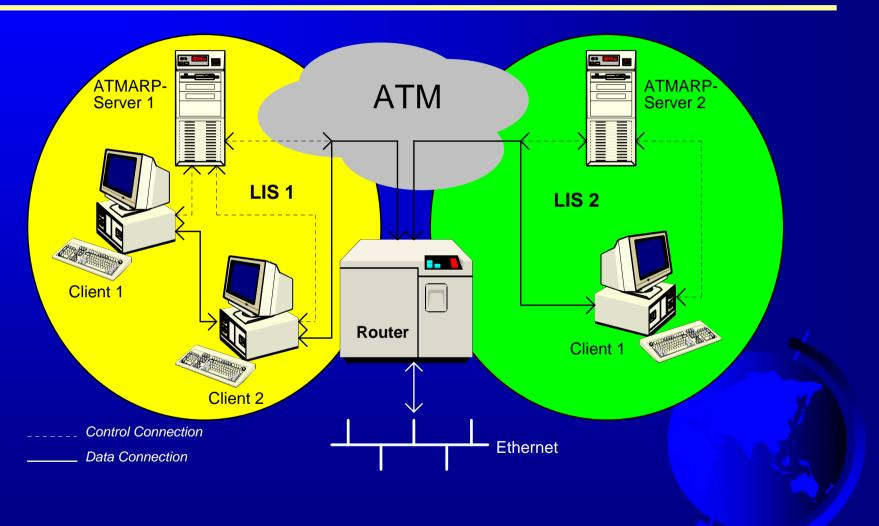
Classical-IP (RFC-1577)

- F RFC-1577: Classical-IP and ARP over ATM
- F Logical Link Control Encapsulation: Multiple protocols can be transported over a single connection (RFC-1483)
- F VC-Based Multiplexing: Single protocol is transported over an ATM connection (RFC-1483)
- **F** D-MTU: 9180 byte
- F PVC/SVC connections
- F Transport over the AAL-5 layer
- F Point-to-point connections
- F Address resolution by central ATMARP server



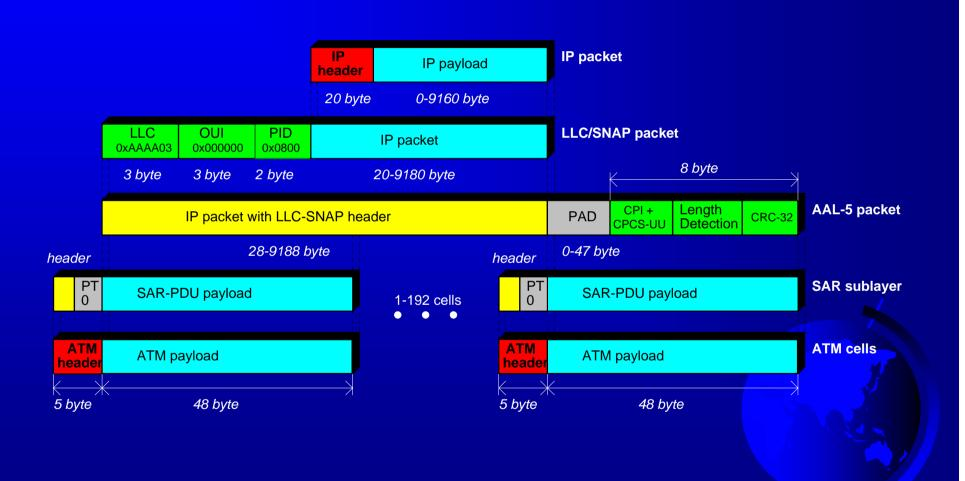


Classical-IP architecture





Encapsulation (RFC-1483)





RFC-1577 conclusions

F Advantages:

- Simple and stabile standard
- High data throughput by high MTU (9180 byte)
- Fully compatible with IP, no changes to higher layer protocols and applications

F Disadvantages:

- Only IP unicast is supported
- High manual configuration effort
- No multicast/broadcast support
- No redundant ATMARP server (Single-Point-of-Failure)
- No direct ATM connections across LIS borders supported
- No re-use of LAN infrastructure
- No QoS



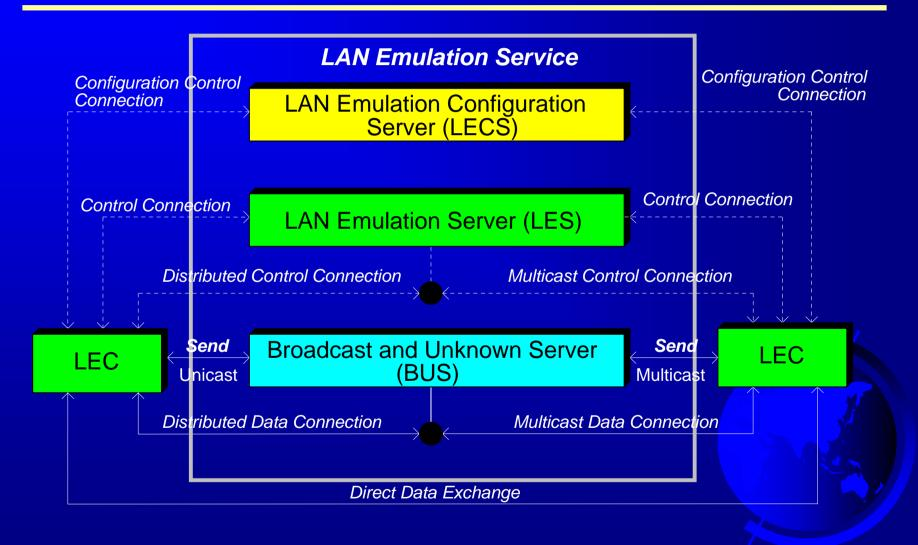
LAN Emulation (LANE)

- F Migration of legacy LANs to ATM: Ethernet switch (layer 2) und router (layer 3) coupling
- F Universal implementation (MAC layer is emulated): arbitrary LAN protocols
- F Using of the application layer without ATM configuration
- F Support of PVC/SVC connections
- F AAL-5 packet encapsulation
- F IP multicasting
- F D-MTU: 1500 byte



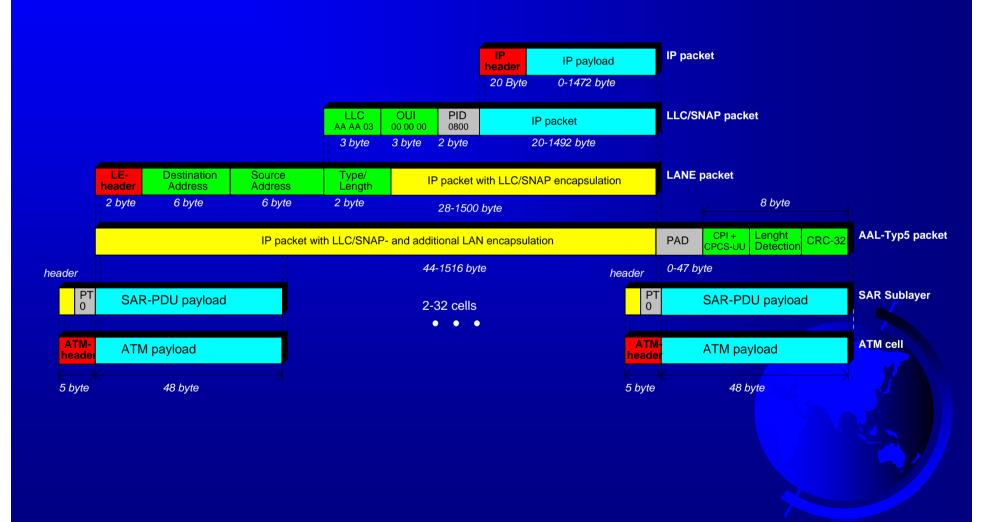


LANE architecture





LANE encapsulation





LANE conclusions

F Advantages:

- Re-use of legacy LAN equipment, ATM can be used as fast backbone
- No changes to IP, higher layer protocols and applications
- Multicast/broadcast support
- Automatic configuration

F Disadvantages:

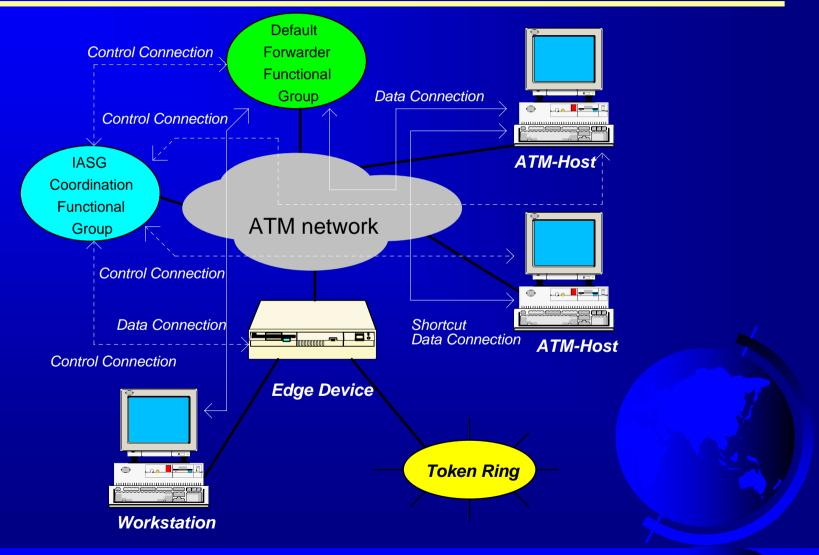
- LANE requires complex software (full UNI3.1 stack and LANE specific entities): high functionality (layer 2 emulation)
- MTU size and older network boards and inefficient adaptations (IP-MAC-ATM) limitated throughput
- Bad scalability: does not scale well (needs a lot of VCs per host)
- Direct connections are only possible for traffic inside the ELAN
- No redundant BUS (Single-Point-of-Failure) and no QoS

MPOA capacity

- F Emulates a fully routed layer 3 protocol over ATM
- F General approach for any layer 3 protocol (IP, IPX, ..)
- F Distribute the routing functions between route servers
- F Separate routing from switching functions
- F Leverage performance and QoS capabilities of ATM network
- F Direct connections between ELANs rather than passing through traditional routers
- F Direct Virtual Channel Connections (VCC) between data forwarding devices
- F Interworking with unified routers
- F Enables subnet members to be distributed across the network
- F Efficient scalability of the ATM network



MPOA architecture





Extensions for MPOA attempts

- F Multicast Address Resolution Server (MARS)
 - support of multicasting by additional MARS server
- F Next-Hop Resolution Protocol (NHRP)
 - direct connection between subnets possible
- F Resource Reservation Protocol (RSVP)
 - QoS parameter at connectionsless packets
 - similar to the UNI signaling
- F Private Network-to-Network-Interface (P-NNI)
 - control data exchange between ATM systems
 - transparency pass on the virtual connection



MPOA conclusions

F Advantages:

- The model unifies the approaches of IETF and the ATM Forum
- MPOA provides connectivity of a fully routed environment, supporting even multicast and broadcast
- QoS is supported for the first time (but VCs are shared)
- Direct VC connections in ATM networks are supported: router bottlenecks are eliminated
- Management of large networks
- Reduces infrastructure costs by separating cheap switching from expensive route computation
- Build up of flexible Virtual Local Area Networks (VLANs)

F Disadvantages:

- MPOA is not a full defined spezification (1998)
- Scalability is an extremely complex issue



IPoverATM Overhead

F STM-1-Frame (OC-3): 155,52 Mbps

F ATM Layer: 149,76 Mbps

F Adaptation Layer AAL-5: 135,632 Mbps

F LLC/SNAP encapsulation:

- MTU: 576 byte 126,937 Mbps

- MTU: 9180 byte 135,22 Mbps

- MTU: 65527 byte 135,563 Mbps

F Internet Protocol (IP): 125,2/135,1/135,6 Mbps

F Transport Layer: 120,9/134,8/13<mark>5,5 Mbps</mark>

F Application Layer via TCP: 116,5/134,5/13<mark>5,5 Mbps</mark>

F Application Layer via UDP: 119,1/134,7/135,5 Mbps



MARCOM '97 TCP-Throughput Obstacles

- F Socket buffer size at sender/receiver
- F Network: Maximum Transport Unit (MTU)
- F Protocol: Maximum Segment Size (MSS)
- F Sender: using of the Nagle's algorithm
- F Round-Trip-Time (RTT)
- F Receiver: delayed acknowledegements
- F Sender: Silly Window Syndrom (SWS)
- F Copy strategy at the socket interface
- F Network congestion and lost packet notice

UDP performance

- F Connectionless structure
- F UDP has no acknowledgements, no end-to-end control and no duplicate detection
- F Less locking effects for protect shared protocol state and data
- F Locking Effects limits the data throughput



Client performance

- F Operation system (inter-process communication)
- F Data processing
- F CPU performance
- F Memory speed
- F I/O bus bandwidth
- F ATM adapter implementation





Client Tuning

- F Using of the D-MTU value
- F Path-MTU: max. possible packet size should be switch on (none fragmentation)
- F MSS value: 1436 byte for high speed networks
- F Sender and receiver buffer at least 2 times bigger than MTU value
- F Window Scale Option (RFC-1323) higher Window-Size

Classical-IP: Throughput of 134,01 Mbps (Sun20-Ultra)

LAN-Emulation, test 1: Throughput of 76,30 Mbps (Sun20-Ultra)

LAN-Emulation, test 2: Throughput of 117,63 Mbps (Ultra-Ultra)



...further developments

- F Classical-IP, Version 2
 - distributed ATMARP server
 - QoS support with NHRP and IPv6
- F LANE, Version 2
 - L-UNI: QoS, multicast, ELAN multiplexing
 - L-NNI: distributed LES/BUS
- F IP/Tag-Switching (Ipsilon + CISCO)
 - Use ATM hardware and simple IP control software
 - Network establishes cut-through VCs they can not be controlled by applications
 - none standard